

MBSE in the Department of Defense

Ms. Philomena "Phil" Zimmerman Office of the Deputy Assistant Secretary of Defense for Systems Engineering (ODASD(SE)) Presentation for Goddard Space Flight Center Engineering Seminar 12 May 2015

NDIA M&S 2014/02/17 | Page-1



Contents

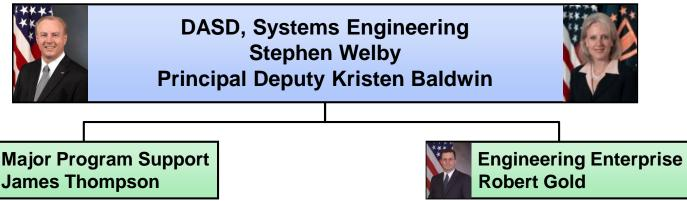


- DASD (SE) Organization
- Policy & Guidance Review
- Digital System Model / Digital Thread (DSM/DT) Concept
- Definitions
- Current Collaborators
- Proof of Concept
- Challenges / Issues
- Summary



DASD, Systems Engineering





Supporting USD(AT&L) Decisions with Independent Engineering Expertise

- Engineering Assessment / Mentoring of Major Defense Programs
- Program Support Assessments
- Overarching Integrated Product Team and Defense Acquisition Board Support
- Systems Engineering Plans
- Systemic Root Cause Analysis
- Development Planning/Early SE
- Program Protection

Leading Systems Engineering Practice in DoD and Industry

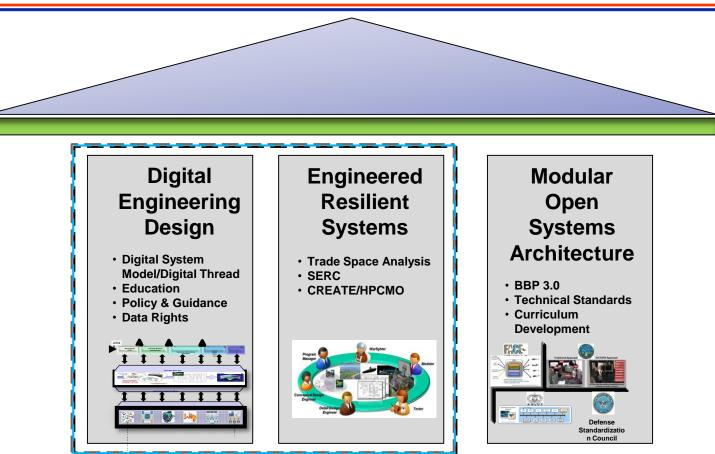
- Systems Engineering Policy and Guidance
- Technical Workforce Development
- Specialty Engineering (System Safety, Reliability and Maintainability, Quality, Manufacturing, Producibility, Human Systems Integration)
- Security, Anti-Tamper, Counterfeit Prevention
- Standardization
- Engineering Tools and Environments

Providing technical support and systems engineering leadership and oversight to USD(AT&L) in support of planned and ongoing acquisition programs



Engineering Tools and Environments





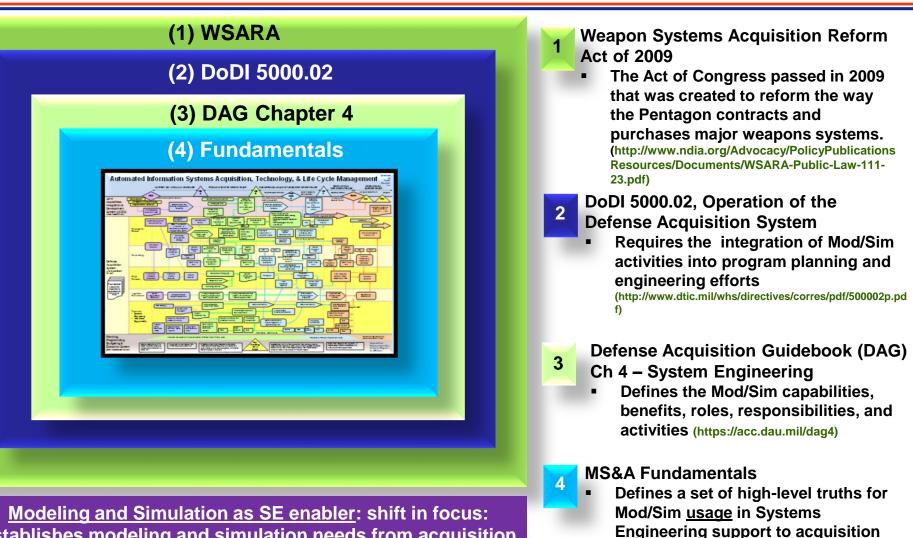
Outreach: INCOSE/JPL, NDIA, MBE Summit, AMSWG

Engineering processes, tools and techniques incorporating the latest digital practices for making informed decisions throughout the acquisition lifecycle.



Change the Focus for Modeling and Simulation Use in Acquisition





(http://www.acq.osd.mil/se/docs/SE-MSA-Fundamentals.pdf)

Establishes modeling and simulation needs from acquisition use, data consumed, and results produced



The MS&A Fundamentals Product



USA USM USAF USMC

ACQUISITION MODELING AND SIMULATION WORKING GROUP

Systems Engineering Modeling, Simulation, and Analysis Fundamentals

 The responsibility for planning and coordinating program modeling and simulation efforts belongs to the Program Manager and may be delegated to the Program Systems Engineer and other program staff as appropriate.

DEPARTMENT OF DEFENSE

- Modeling and simulation efforts are included in the systems engineering effort as part of program/project risk management and cost and schedule planning. Modeling and simulation efforts include identifying metrics that relate the use of modeling and simulation to cost savings and risk reduction.
- Systems engineers use models to define, understand, communicate, assess, interpret, and accept the project scope; to produce technical documentation and other artifacts; and to maintain "ground truth" about the system(s).
- Programs should identify and maintain a system model, representing all necessary viewpoints on the design and capturing all relevant system interactions.
 - a. Unless impractical, the program should develop the system model using standard model representations, methods, and underlying data structures.
 - b. The system model is a product of both system and design engineering efforts. The program should construct the model by integrating data consumed and produced by the modeling and simulation activities across and related to the program. The program should confirm the model baseline at appropriate technical milestones.
 - c. The program should construct depictions of system concepts developed in support of technical reviews using the system model as source data.
 - d. The system model should include, but should not be limited to, parametric descriptions, definitions of behaviors, internal and external interfaces, cost inputs, and traces from operational capabilities to requirements and design constructs.
 - e. The system model should be a part of, and should evolve with, the program development baseline. The system model should be integrated throughout the program life cycle and across domains within a program's various phases.
 - f. The system model can provide source data for the program to use to construct instantiated models to support system trades; optimizations; design evaluations; system, subsystem, component, and subcomponent integration; cost estimations; etc.
 - g. The program should update the system model throughout the program life cycle. Capturing these updates in the system model will provide continuity among the program modeling and simulation users and activities. Unless impractical, during the development and construction of models and simulations, the program should ensure the models will be applicable to other program areas such as training and testing.
- The development of models, construction of simulations, and use of these assets to perform program definition and development activities (to include pre-MDD, and pre-milestone A) requires collaboration among all project stakeholders.
- 6. Proper use of modeling and simulation throughout the acquisition life cycle is critical for program success. The program should provide sufficient training to support the appropriate use of modeling and simulation. The program should identify metrics and track the metrics to support the linkage between the training and increased support to the program.
- Modeling and simulation provides critical capabilities to effectively deal with issues including but not limited to interoperability, joint operations, and systems of systems across the entire acquisition life cycle.
- Models employed in acquisition activities should be credible, and the program should use the models while acknowledging a level of risk appropriate to the application (see DoD Instruction 5000.61, DoD Modeling and Simulation (M&S) Verification, Validation, and Accreditation (VV&A)).

Version 3.0, March 2014. For Additional Information: http://www.acq.osd.ml/ise/initiatives/init_ms.html Distribution Statement A: Approved for public release.

http://www.acq.osd.mil/se/docs/SE-MSA-Fundamentals.pdf

Key Areas Emphasized:


- Program Systems Engineer (SE) is responsible for Mod/Sim planning and coordination
- Modeling and Simulation is included in key schedule and programmatic plans
- SE uses models to define, understand, and communicate technical artifacts
- Models are continually updated throughout program life-cycle
- Project success is dependent on appropriate Mod/Sim training of team
- Models used on the program need to be accepted and credible



DoDI 5000.02, January 7, 2015



ENCLOSURE 3, SECTION 9: MODELING AND SIMULATION



1. PURPOSE. This instruction:

a. In accordance with the authority in DoD Directive 5000.01 (Reference (a)), reissues the interim DoD Instruction 5000.02 (Reference (b)) to update established policy for the management of all acquisition programs in accordance with Reference (a), the guidelines of Office of Management and Budget Circular A-11 (Reference (c)), and References (d) through (ce).

b. Authorizes Milestone Decision Authorities (MDAs) to tailor the regulatory requirements and acquisition procedures in this instruction to more efficiently achieve program objectives, consistent with statutory requirements and Reference (a).

2. <u>APPLICABILITY</u>. This instruction applies to OSD, the Military Departments, the Office of the Chairman of the Joint Chiefs of Staff and the Joint Staff, the Combatant Commands, the Office of the Inspector General of the Department of Defense, the Defines Agencies, the DOD Field Activities, and all other organizational entities within the DoD (referred to collectively in this instruction as the "DOD Components").

 <u>POLICY</u>. The overarching management principles and mandatory policies that govern the Defense Acquisition System are described in Reference (a). This instruction provides the detailed procedures that guide the operation of the system.

4. <u>RESPONSIBILITIES</u>

a. <u>Defense Acquisition Executive (DAE)</u>. The DAE is the Under Secretary of Defense for Acquisition, Technology, and Logistics (USD(AT&L)). The DAE will act as the MDA for Major Defense Acquisition Programs (MDAPs) and Major Antomated Information System (MAIS) programs. In accordance with Table 1 in Enclosure 1 of this instruction, the DAE may

"The Program Manager will integrate modeling and simulation activities into program planning and engineering efforts. These activities will support consistent analyses and decisions throughout the program's life cycle. Models, data, and artifacts will be integrated, managed, and controlled to ensure that the products maintain consistency with the system and external program dependencies, provide a comprehensive view of the program, and increase efficiency and confidence throughout the program's life cycle."



Systems Engineering Opportunity The Builder is Always Defined by the Tools



"I believe we are on the threshold of seeing ... integrated design tool suites for complex electromechanical systems. I believe we will begin to see simulation become a more integrated part of the design process rather than something that is engaged separately. I believe we will see the ability to affordably explore much more complex design spaces, with the opportunity to better understand how the implication of design changes downstream ripples back across an entire product design."

Remarks at 23rd Annual INCOSE International Symposium, June 25, 2013, Philadelphia, PA

Model-based systems engineering plays a key role in making this vision possible



Mr. Stephen P. Welby DASD, Systems Engineering





Critical items in DoD Systems Engineering

- Flexible designs that adapt and are resilient to unknown missions and threats
- Cost and affordability as quantifiable attributes of the trade space
- Systems of Systems, and Enterprise, contexts responding to multiple stakeholders
- Responsive, balancing agility with rigorous analysis and data
- Safeguarding critical information while designing for interoperability
- Applied across significantly diverse domains

Balancing these axioms is challenging to SE. It drives the need for, and use of engineering models to:

- Maintain consistency
 about the system
- Integrate technical and non-technical drivers
- Understand the various perspectives on the system under development





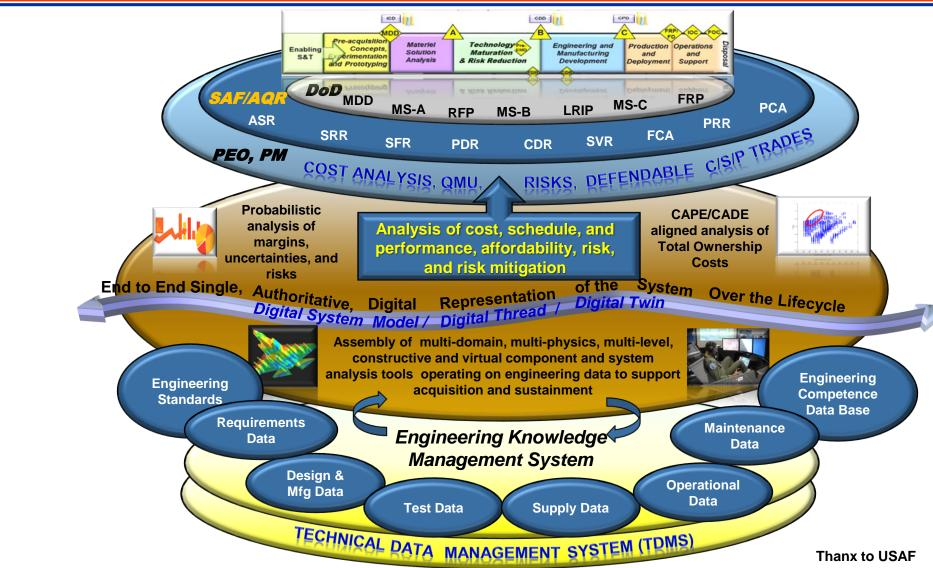
- The performance capability and total ownership cost of a weapon system could be quantitatively estimated at every stage of the acquisition lifecycle?
- Program risks could be identified and quantitatively estimated up front?
- The expected impact of specific program activities/decisions on program risks, performance capability, and total ownership cost could be quantitatively estimated up front?
- Program risk, performance capability, and total ownership cost estimates could be updated as program activities are completed?

Digital System Modeling enables rapid development and acquisition of capable, reliable, and affordable weapon systems.



Modeling Support to Acquisition





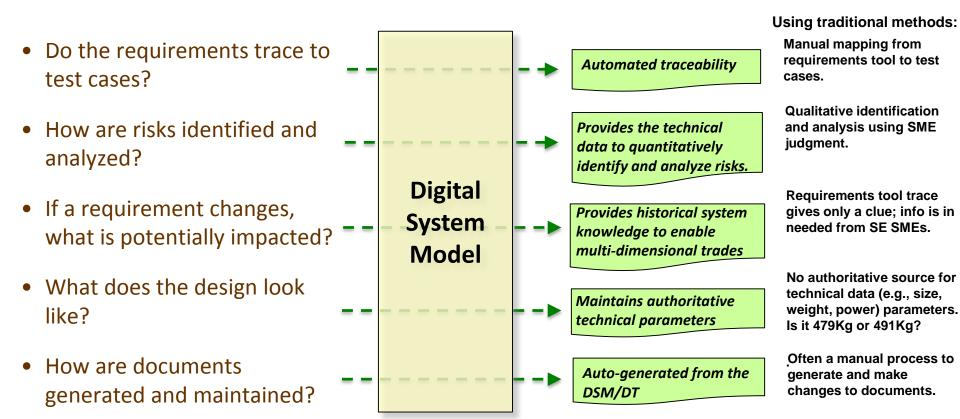
NDIA M&S 2014/02/17 | Page-11



The DSM/DT Concept



The DSM/DT can be used to address SE challenges



Traditional methods lead to inconsistencies, re-creation of data, miscommunication, errors, redundant processes, and extensive re-work

NDIA M&S 2014/02/17 | Page-12



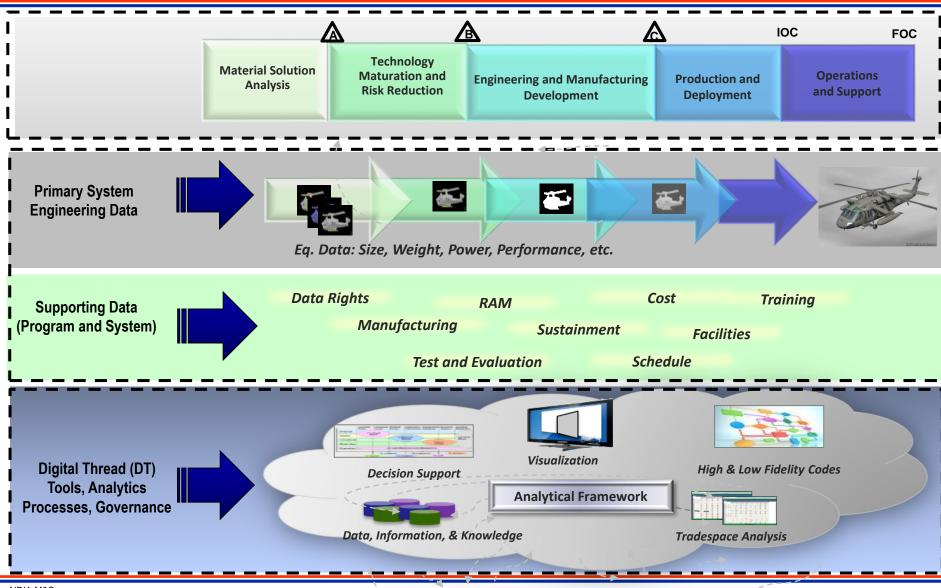
Definitions



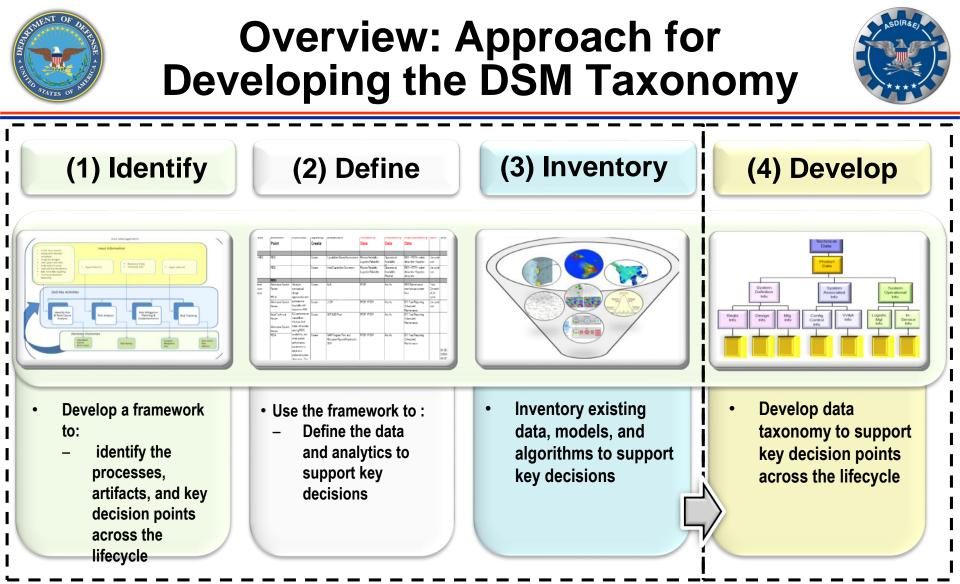
- <u>Digital System Model</u> A digital representation of a defense system, generated by all stakeholders, that integrates the authoritative data, information, algorithms, and systems engineering processes which define all aspects of the system for the specific activities throughout the system lifecycle. (M&S Glossary proposed)
- <u>Digital Thread</u> An extensible, configurable and component enterpriselevel analytical framework that seamlessly expedites the controlled interplay of software, authoritative data, information, and knowledge in the enterprise data-information-knowledge systems, based on the Digital System Model template, to inform decision makers throughout a system's life cycle by providing the capability to access, integrate and transform disparate data into actionable information. (M&S Glossary proposed)
- <u>Technical Data</u> means recorded information, regardless of the form or method of the recording, of a scientific or technical nature (including computer software documentations). The term does not include computer software or data incidental to contract administration, such as financial and/or management information. (DFARS 252.227-7103(a)(15))

Digital System Model/Digital Thread Framework for Communication





NDIA M&S 2014/02/17 | Page-14



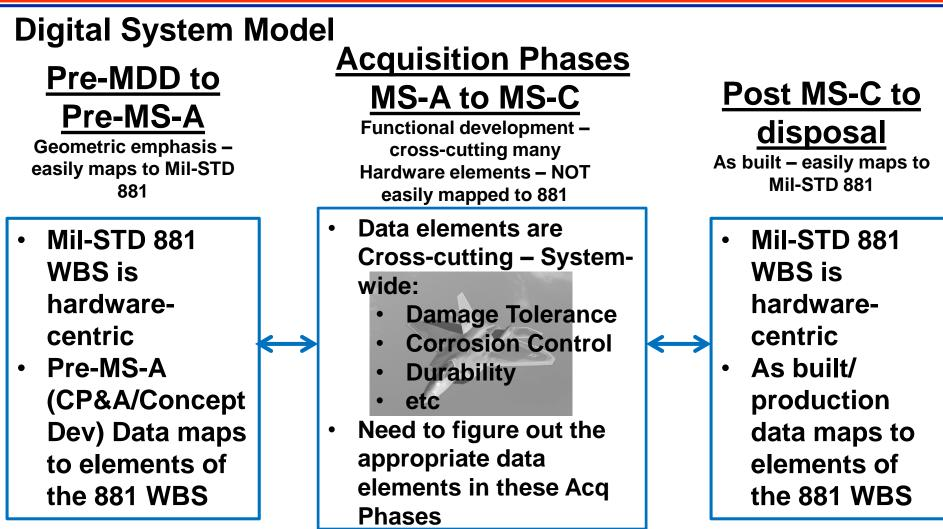
Developed generic approach to develop taxonomy for DSM weapon system data and supporting data

NDIA M&S 2014/02/17 | Page-15



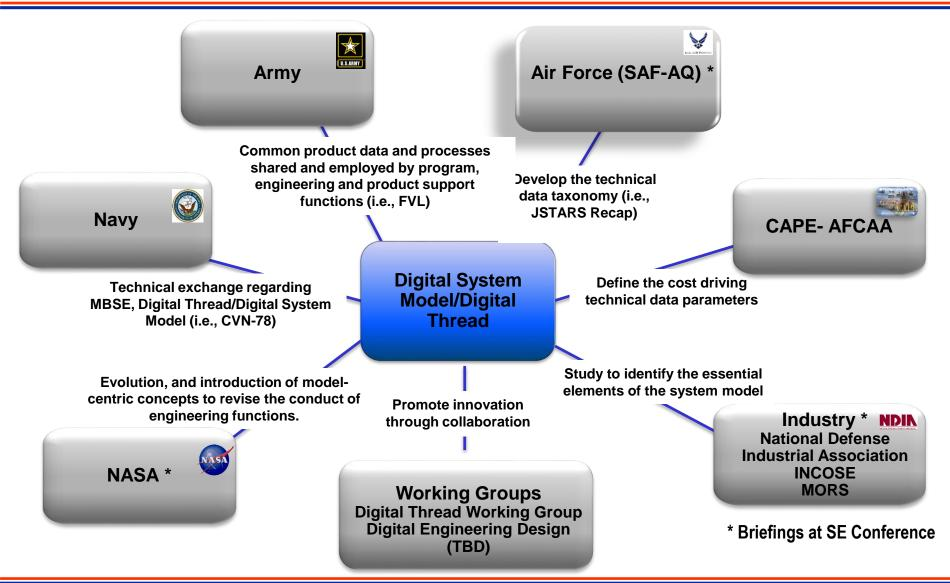
Taxonomy Progress





Digital Engineering and Design: Current Collaborators





A LEWENT OF DEPARTURE

Proof of Concept



Potential Case Examples:

- Air Force Airframe Structural Integrity Program
- Air Force C-X Airlift Aircraft Program
- Air Force Joint Surveillance Target Attack Radar System Recapitalization (JSTARS Recap)
- Army Future Vertical Lift Program
- Enterprise Product Lifecycle Management Integrated Decision Environment (ePLM IDE)
- Navy Ford (CVN-78) Class Aircraft Carrier Program
- NASA Sounding Rocket Program

Focus Areas: Preliminary targeted areas (aligned with ETE areas) to advance model-centric engineering within the Department of Defense







- Use of digital engineering artifacts is occurring in DoD in 'pockets' need to leverage and share the practices
 - Establish a digital engineering 'demand' signal from leadership / workforce
- Getting the complete picture of digital engineering for DoD
 - What are the digital artifacts? How are they leveraged completely?
- Identification of acquisition system insertion points for digital artifacts
 - Advance the use of model-centric approach within the DoD
- Taking advantage of technology, without overselling
 - Ensuring that advances are properly described, and applied
- Properly trained workforce
 - Understanding digital artifacts, and properly using them
- Understand the advantages and disadvantages
 - E.g. Cost savings, vs. Cost avoidance, program protection, etc.
- Understanding and selecting proper tool support
 - Government must be able to make objective selection





- Leveraging industry and professional organizations in the shift to digital engineering
- Policy / guidance changes sufficient for shift to digital engineering
- Digital System Model / Digital Thread (DSM/DT) can identify the data necessary for continuity of the system from concept development through disposal
- Many unknowns still exist in use of the digital engineering artifacts
 - How do we contract for the parts of the Digital System Model?
 - What do we need to educate the acquisition workforce in?
 - How do we effectively make the transition without disrupting the current acquisition programs



Information



Philomena Zimmerman Deputy Director, Engineering Tools & Environments Office of the Deputy Assistant Secretary of Defense for Systems Engineering 571-372-6695 | philomena.m.zimmerman.civ@mail.mil

Other Contributors:

Tyesia Alexander, Ph.D. 571-372-6697 | tyesia.p.alexander.ctr@mail.mil Tracee Walker Gilbert, Ph.D. 571-372-6145 | tracee.w.gilbert.ctr@mail.mil